Building Products Market Update

Industry Consulting Team | November 2023

Matt Roth

Industry Consultant
Building Products
Matt.Roth@truist.com

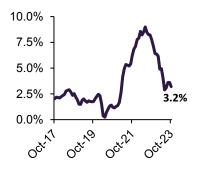
Shelby Jackson

Analyst
Building Products
Shelby.Jackson@truist.com

Highlights

- Multifamily construction surge is slowing, but longterm demand story remains healthy
- Latest forecast for multifamily starts in 2024 is 350,000 compared to recent peak of 624,000 units
- Average multifamily starts between 2010 and 2019 was 312,000 per year

Inflation



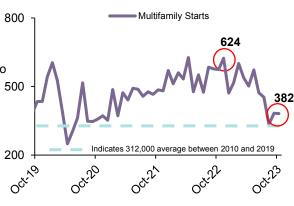
Interest Rates

	Current Rate	90 Day Low	90 Day High
30yr Mortgage	7.88%	7.49%	8.09%
10yr Treasury	4.50%	4.10%	5.00%
30 Day SOFR	5.32%	5.30%	5.35%

Spotlight on Multifamily

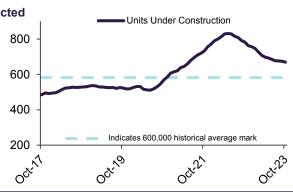
Long-Term Need for Housing Remains but Multifamily Construction Will Slow in 2024

- While existing multifamily units are performing relatively well due to the resilient labor market and affordability concerns around home ownership, new unit construction is expected to slow substantially in 2024.
- Growing employment is a key driver of the multifamily demand story needed to meet the ~800,000+ units set to deliver over the next two years. If employment slows, multifamily performance and construction activity will further soften.



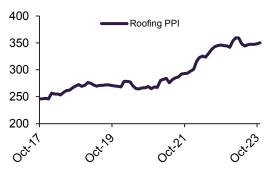
Spending on Units Under Construction Expected to Normalize in 2025

- Units under construction surged between 2021 and 2023 with a range of 700,000 – 900,000 units in production compared to 600,000 near term historical averages.
- Multifamily related construction spending is expected to correct in 2024 as the market absorbs the inflow of new units and then return to a normal range in 2025 as construction starts return.

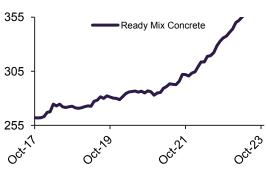


Common Materials for Multifamily Construction

Most Product Prices Remain Elevated



Strong Non-Residential Demand Continues to Push Concrete Price



Wood Products Deflation Lowers Price
Near 2019 Levels

Softwood
Hardwood

100

Oct 1

Contractor Labor Challenges Remain

